

# European Advertising Business Climate Index

Q1 - 2/2019



#AdIndex2019



#### **ABOUT**

- Quarterly survey of European advertising and market research companies
- Provides information about:
  - managers' assessment of their business situation Q1/2019 & forecast for Q2/2019
  - past and future challenges in companies' turnover
  - Anticipated employment and revenue levels



#### Regions featured in the Index

- Based on data provided by companies in the following countries:
   Austria, Belgium, Bulgaria, Croatia, Czech Republic, Cyprus, Denmark,
  - Netherlands, Poland, Portugal, Romania, Slovakia, Slovenia, Spain,

Estonia, France, Germany, Greece, Italy, Latvia, Lithuania, Malta,

- Sweden and United Kingdom
- Total sample size: 1,449 of European advertising and market research companies
- Ireland, Finland, Luxembourg and Hungary do not provide data



#### **METHODOLOGY**

 Survey carried out nationally by governments, central banks, trade bodies, research institutes, etc.

 Questionnaire and common timeline harmonised by the European Commission (DG ECOFIN)

"increase" (+), "remain unchanged" (=), "decrease" (-)

% of positive answers – % of negative answers

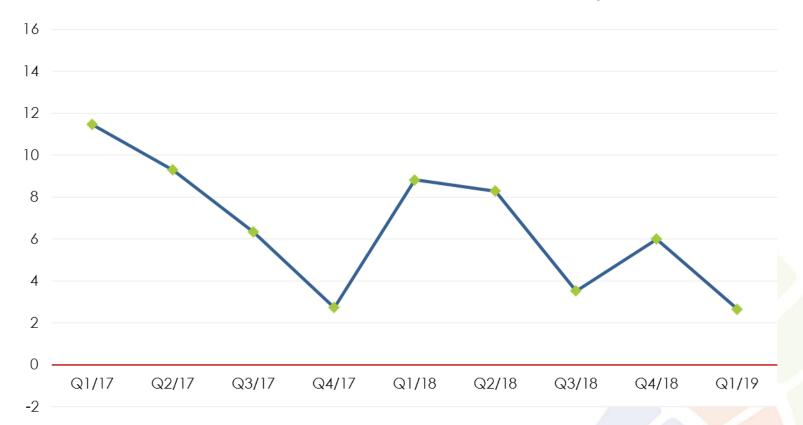




#### Advertising Business Climate Index

General confidence index (the average of answers to the questions below)

- How has your business situation developed over the past 3 months?
- How has demand for your company's services changer over the past 3 months?
- How do you expect the demand for your company's services to change over the next 3 months?

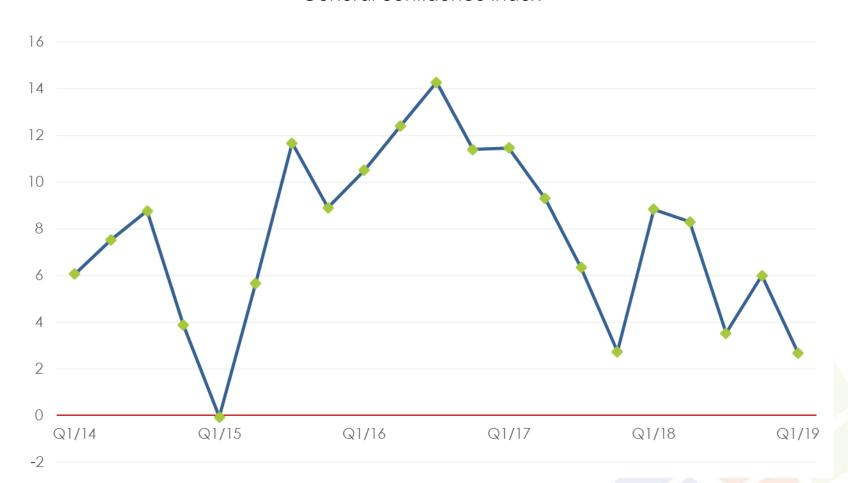






#### Advertising Business Climate Index

#### General confidence index







#### Advertising Business Climate Index Q4/2018

Austria: 23.2 Belgium: 7.3 Bulgaria: 2.7 Croatia: 20.9

Czech Republic: 14.9

Cyprus: 4.5 Denmark: 2.2 Estonia: -3.1 France: 3.5 Germany: 19.2 Greece: -26.8

Italy: -2.6

Latvia: 7.6 Lithuania: 32.2 Malta: 17.3 Netherlands: 9.3 Poland: 3.5

Portugal: 9.5 Romania: -0.9 Slovakia: 15.9 Slovenia: 19.1 Spain: 4.3 Sweden: 25.3

United Kingdom: -6.9

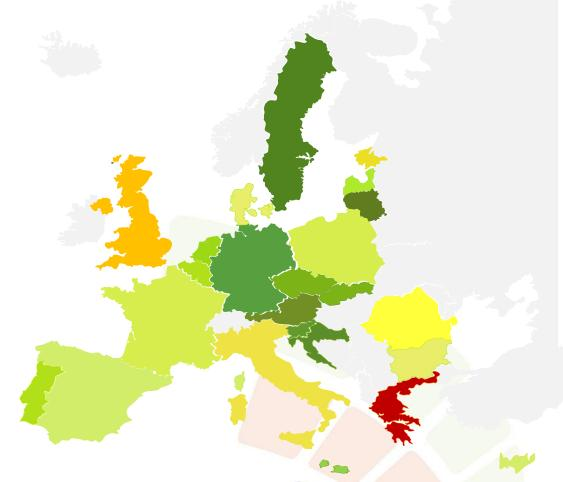


Lowest



**Highest** 





The colour codes for each country are based on the average of October, November and December 2018 values of the Advertising Business Climate Index. The lowest value (Greece, -26.8) is highlighted in dark red and the highest value (Lithuania, +32.2) in dark green, while all others are marked with different shades that lie within the spectrum. The colour coding for a specific month is adjusted to that country's position relative to the others, with the midpoint being 0 (marked in yellow). In other words, the country with the highest value in the given month determines the level of green of the other values above 0 that month. Subsequently, the lowest value determines the level of red for the values that are below 0.



#### Advertising Business Climate Index Q1/2019

Austria: 19.6 Belgium: 4.9 Bulgaria: 2.6 Croatia: 20.4

Czech Republic: 20.1

Cyprus: -21.9 Denmark: 5.3 Estonia: 7.7 France: -1.2 Germany: 19 Greece: 3.5 Italy: -0.6 Latvia: 8.9 Lithuania: 27.2 Malta: 10.5 Netherlands: 8.1 Poland: -1.7 Portugal: 5.7 Romania: 3.4

Romania: 3.4 Slovakia: 14.6 Slovenia: 23.6 Spain: 13.3

Sweden: 22.7

United Kingdom: -28.7



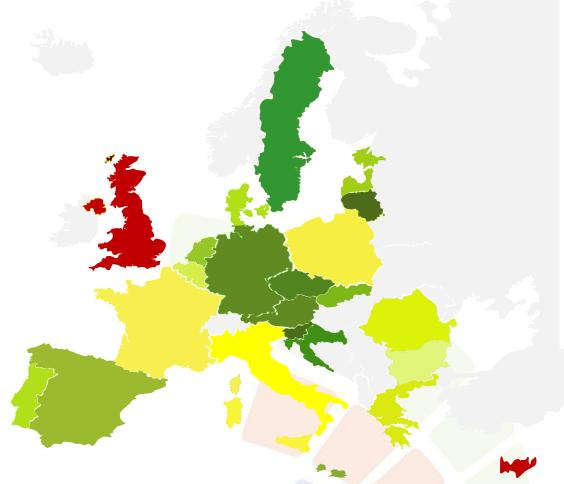
Lowest



Highest



@eaca\_eu #AdIndex2019



The colour codes for each country are based on the average of January, February and March 2019 values of the Advertising Business Climate Index. The lowest value (The UK, -28.7) is highlighted in dark red and the highest value (Lithuania, +27.2) in dark green, while all others are marked with different shades that lie within the spectrum. The colour coding for a specific month is adjusted to that country's position relative to the others, with the midpoint being 0 (marked in yellow). In other words, the country with the highest value in the given month determines the level of green of the other values above 0 that month. Subsequently, the lowest value determines the level of red for the values that are below 0.



#### Business development over the past 3 months

How has your business situation developed over the past 3 months?

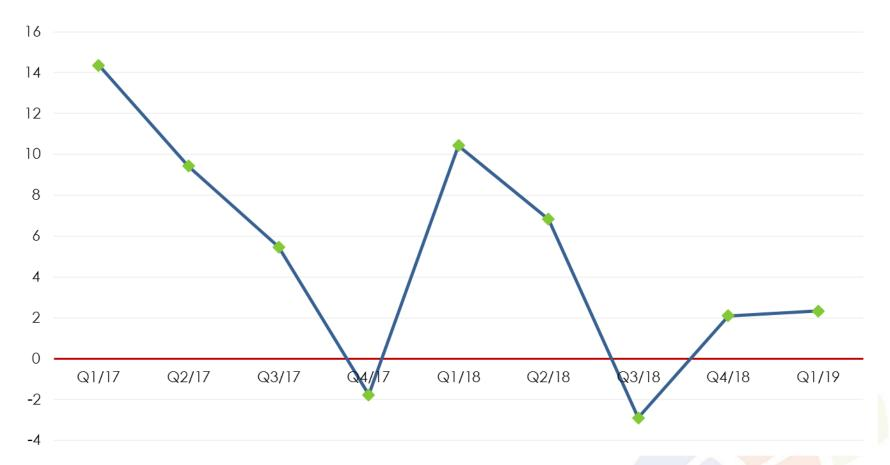






## Evolution of demand for advertising services over the past 3 months

How has demand (turnover) for your company's services changed over the past 3 months?

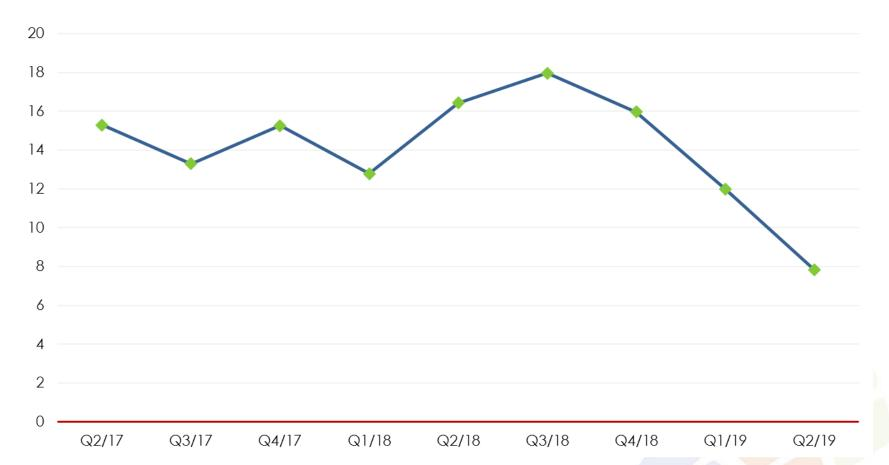






#### Expectation of advertising demand over the next 3 months

How do you expect the demand for your company's services to change over the next 3 months?







#### Demand expectation vs demand evolution







### Evolution of employment over the past 3 months

How has your firm's total employment changed over the past 3 months?

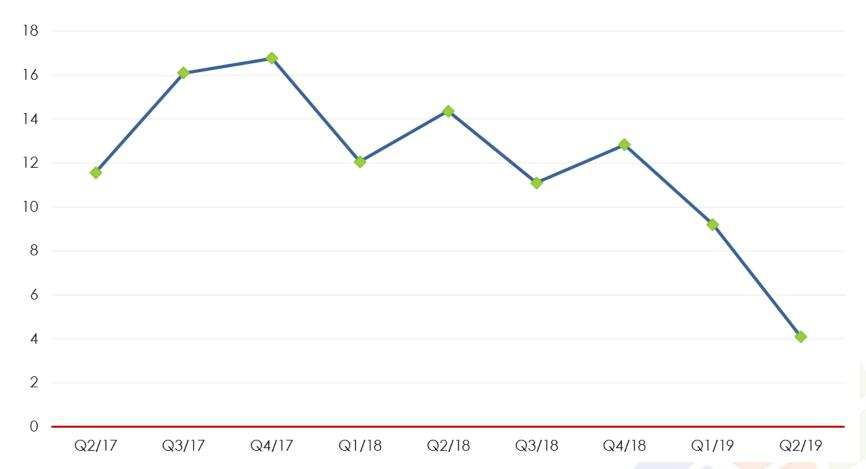






#### Expectation of employment over the next 3 months

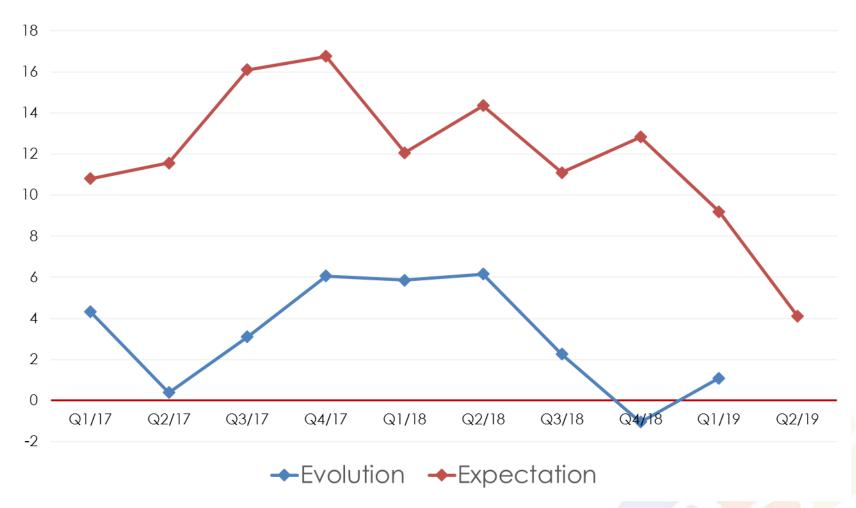
How do you expect your firm's total employment to change over the next 3 months?







#### Employment expectation vs employment evolution

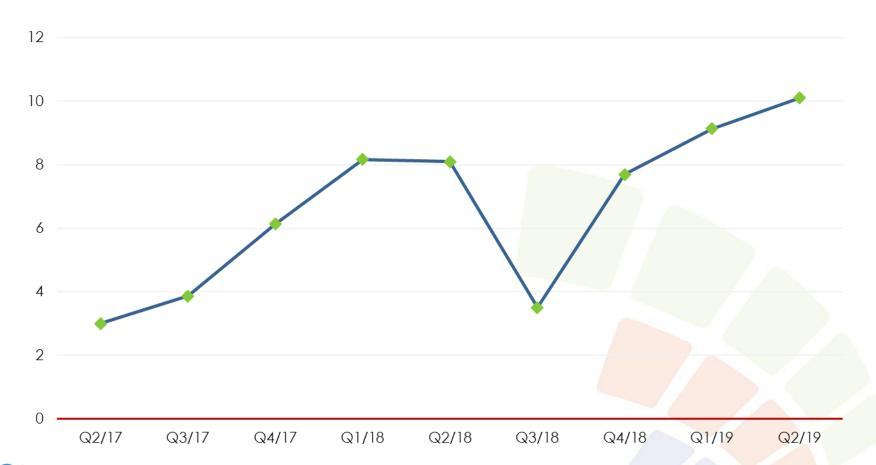






#### Expectation of selling prices over the next 3 months

How do you expect the prices you charge to change over the next 3 months?



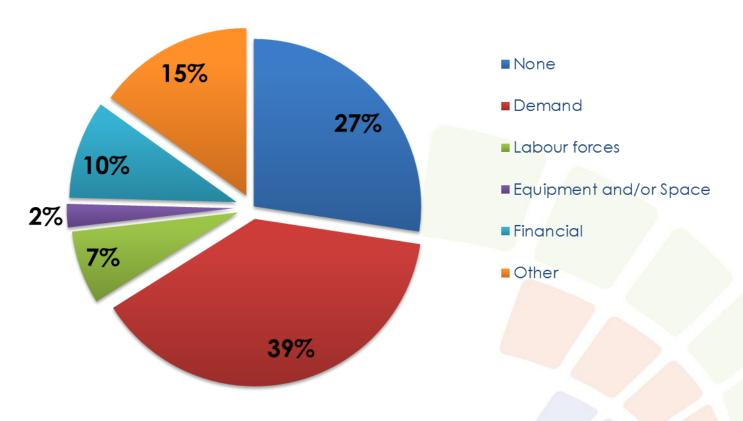




#### Factors limiting the business

What main factors are currently limiting your business?

Factors limiting the business - Q2/19









# Country-specific graphs

General confidence index





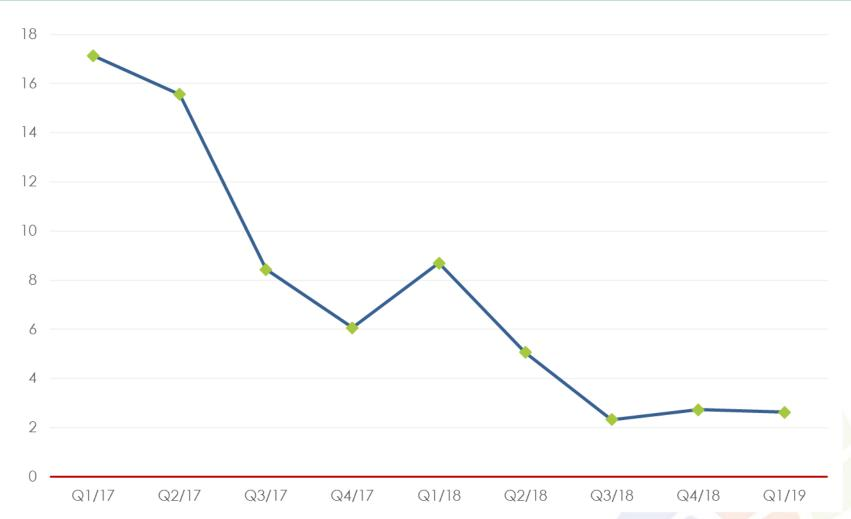
### Advertising Business Climate Index **Belgium**







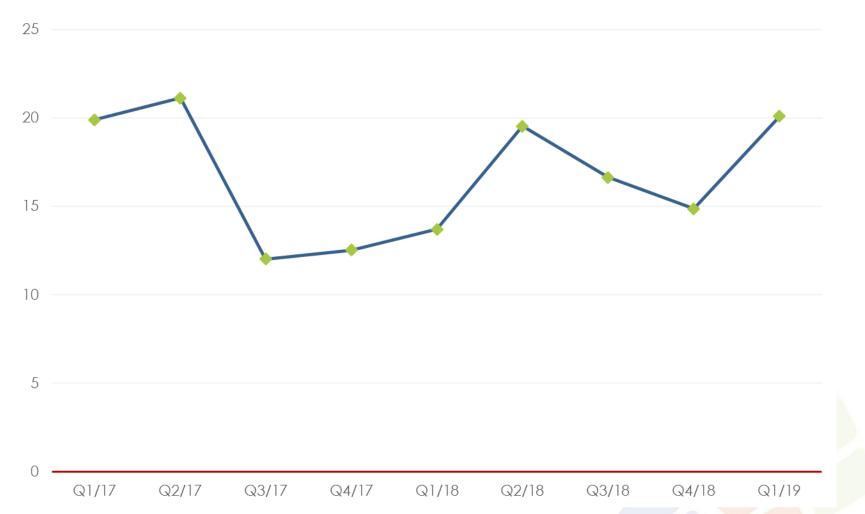
## Advertising Business Climate Index **Bulgaria**







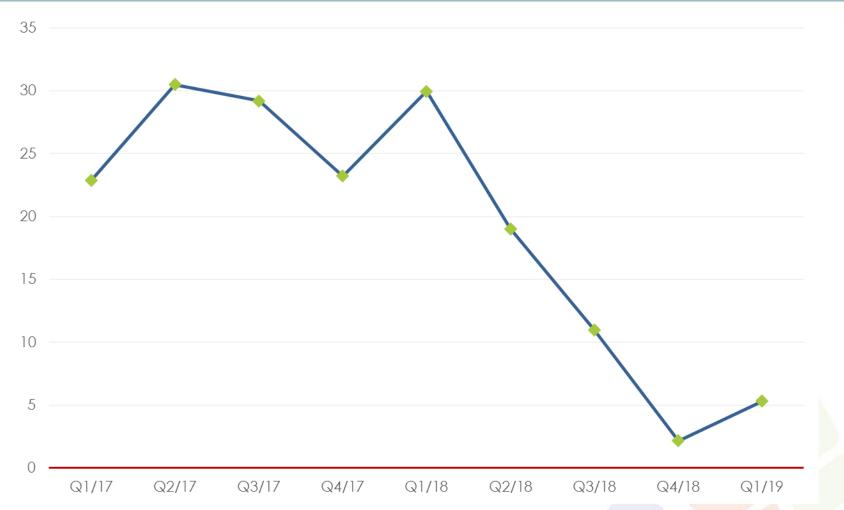
### Advertising Business Climate Index Czech Republic







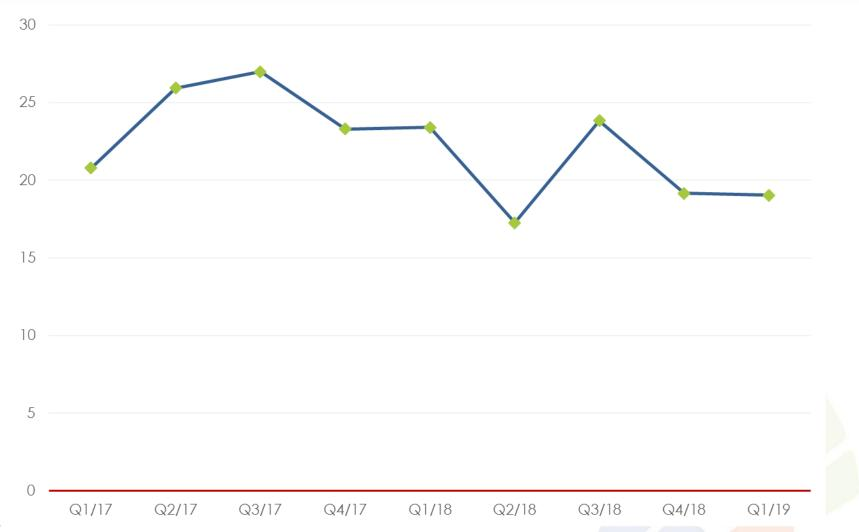
### Advertising Business Climate Index **Denmark**







# Advertising Business Climate Index **Germany**







### Advertising Business Climate Index **Estonia**







### Advertising Business Climate Index **Greece**







### Advertising Business Climate Index **Spain**







### Advertising Business Climate Index **France**







### Advertising Business Climate Index **Croatia**







### Advertising Business Climate Index Italy







### Advertising Business Climate Index **Cyprus**







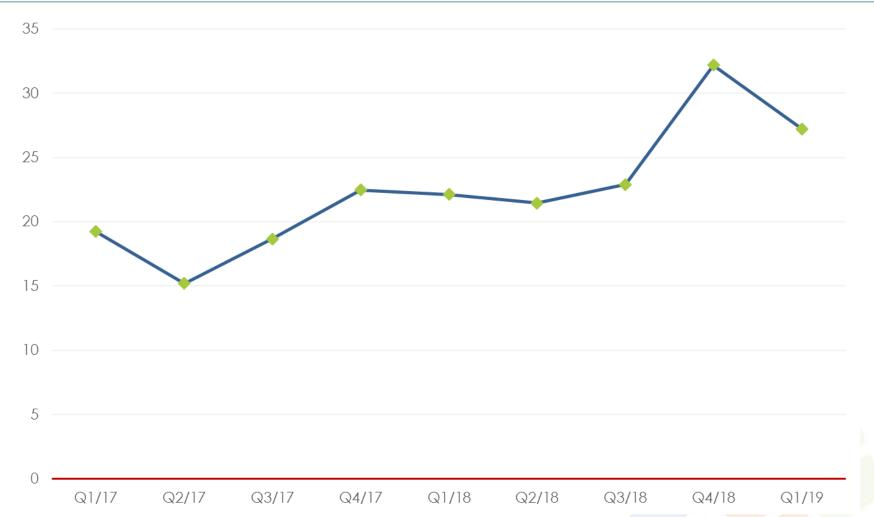
### Advertising Business Climate Index Latvia







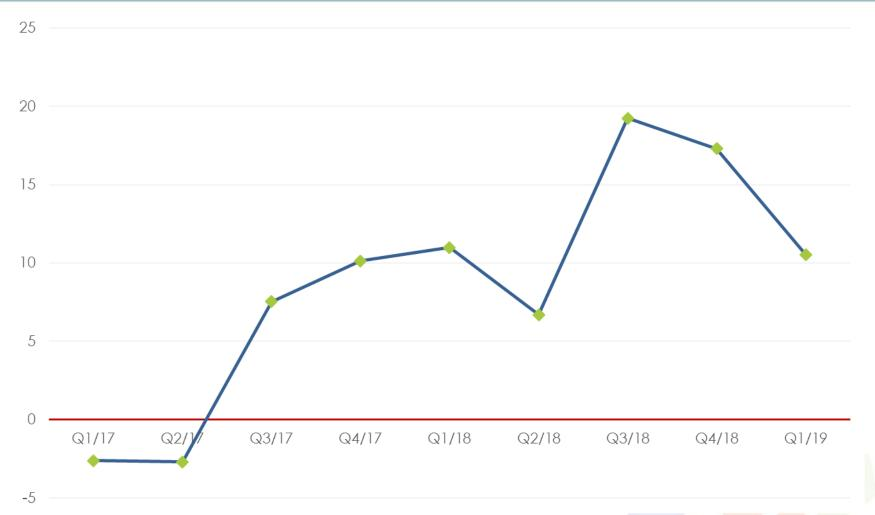
#### Advertising Business Climate Index **Lithuania**







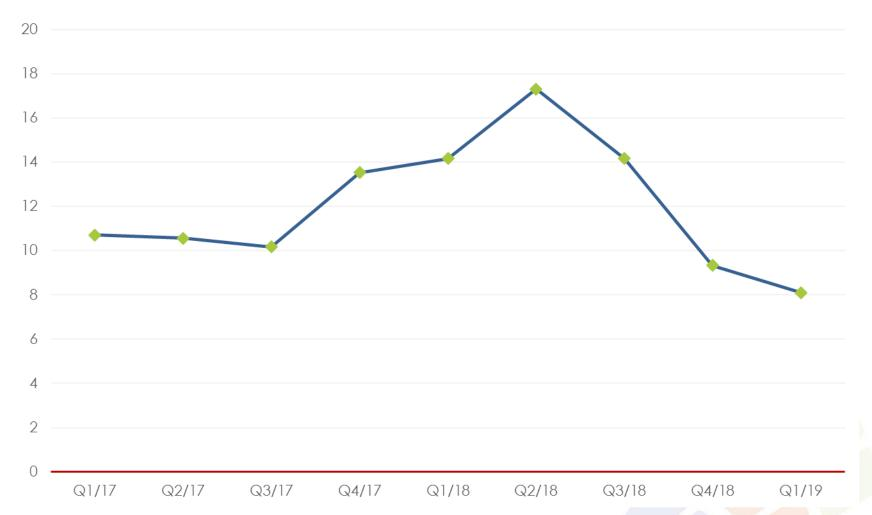
#### Advertising Business Climate Index Malta







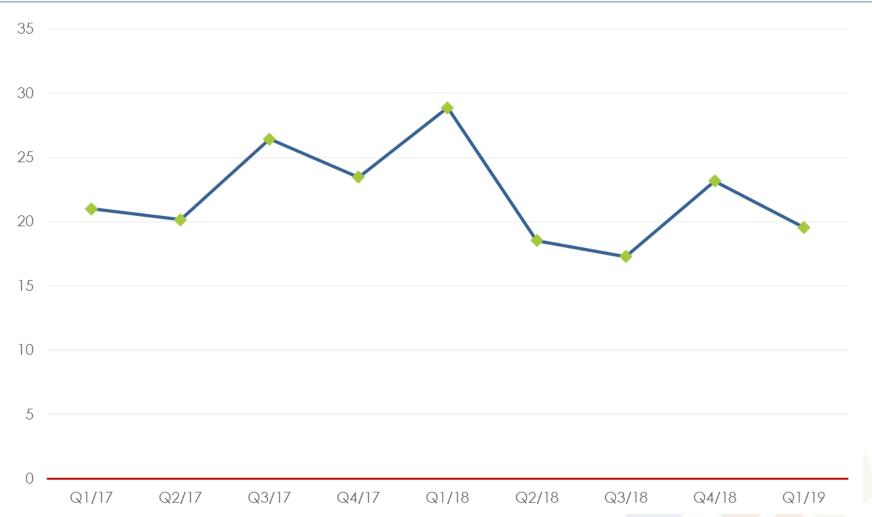
#### Advertising Business Climate Index **Netherlands**







#### Advertising Business Climate Index **Austria**







### Advertising Business Climate Index **Poland**







## Advertising Business Climate Index **Portugal**







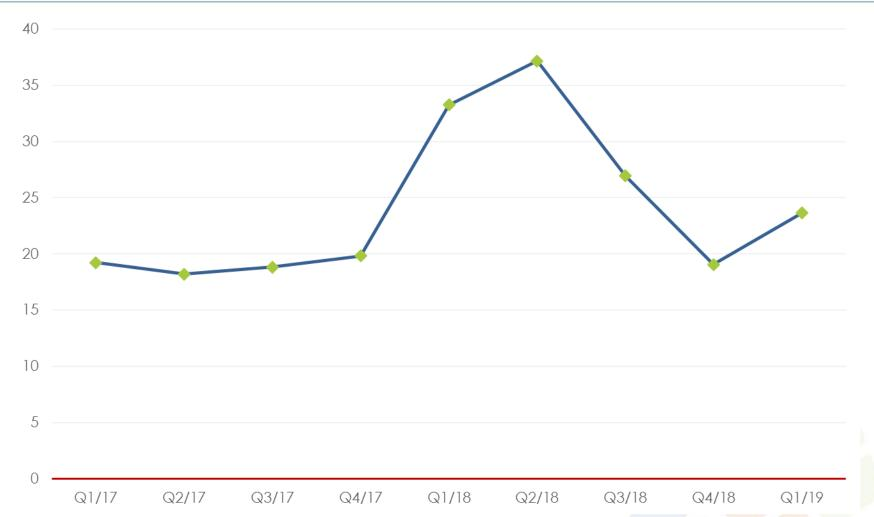
#### Advertising Business Climate Index Romania







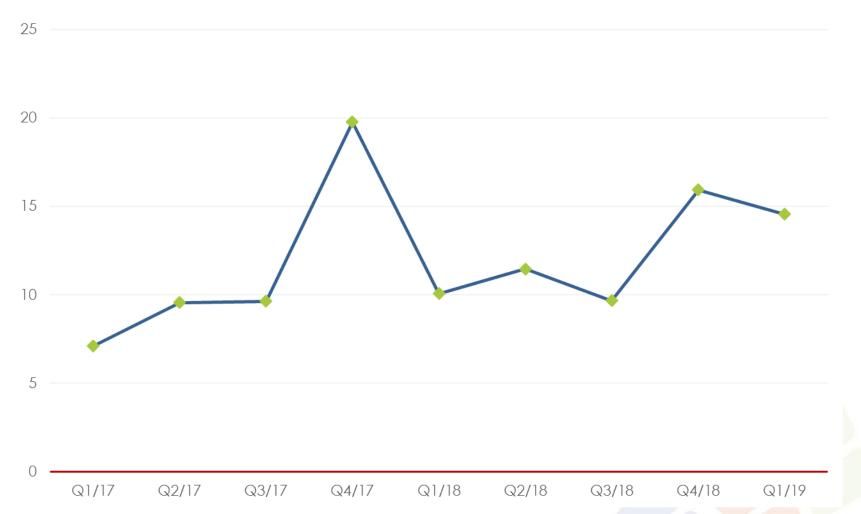
#### Advertising Business Climate Index Slovenia







### Advertising Business Climate Index Slovakia







#### Advertising Business Climate Index

UK

#### General confidence index







#### Advertising Business Climate Index **UK**

How do you expect the demand for your company's services to change over the next 3 months?

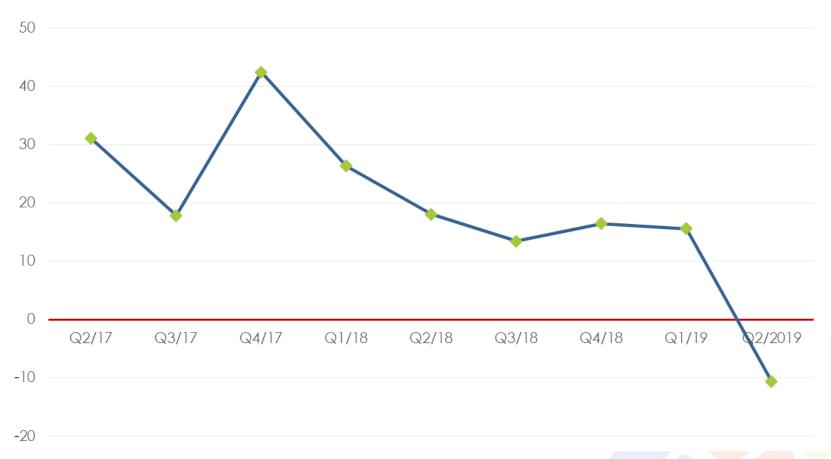






#### Advertising Business Climate Index **UK**

How do you expect your firm's total employment to change over the next 3 months?







#### Advertising Business Climate Index

#### For further information, please contact:

Sofia Karttunen European Affairs Officer

Tel: + 32 2 740 0712

E- mail: sofia.karttunen@eaca.eu



